

MTN Zakhele Futhi (RF) Limited How to use the Online Voting Platform to submit your votes and participate in the Annual General Meeting (AGM)



Contents

1.	C	Overview	2
a)	Your Login Credentials	3
b)	Cell Phone Networks and OTPs	3
С)	Time Out messages	3
d)	Logging out without completing your vote	3
2.	L	ogin in Screen	4
3.	L	_anding Page Once you have logged in	6
4.	C	Casting Your Vote	7
5.	(Confirmation of your Vote	7
6.	S	Submitting your vote	8
7.	F	Revoking your vote	9
8.	C	Confirmation of your Vote prior to the AGM	11
9.	١	Voting on the day of the AGM	11
а)	Logging into the platform	11
b)	Landing page after logging into the platform and voting	12
10.		Confirmation of your Vote at the AGM	13
11.		Watching the webcast	15
а)	Clicking on the webcast Link	15
b)	Asking Questions	16
С)	Webcast Trouble Shooting	17



1. Overview

This platform is available to all Certificated Shareholders and dematerialised own-name registered Shareholders only.

Dematerialised shareholders without own-name registration who wish to attend, participate electronically in and/or vote at the AGM are required to first contact and/or instruct their CSDP, broker or nominee to issue them with the necessary letters of representation in terms of the custody agreement entered into between the dematerialised shareholder and their CSDP, broker or nominee to do so before accessing the online facility and following the procedure below. For administrative convenience, shareholders are requested to lodge the letters of representation with the Company's registrars by no later than 14:00 on 30 July 2020.

Dematerialised shareholders without own-name registration who do not wish to attend the meeting must instruct their CSDP, broker or nominee as to how they wish to vote. The voting instructions must reach the CSDP, broker or nominee in sufficient time to allow the CSDP, broker or nominee to advise the Company or the Company's transfer secretaries, Nedbank Limited (acting through its Share Scheme Administration business unit) of their instructions by no later than 14:00 on 30 July 2020, for administrative convenience.

If you are unable to attend the AGM, you may, through the online facility, prior to the commencement of the meeting, vote on the resolutions set out on page 31 of the Notice of the AGM by:

- completing and returning the Form of Proxy on page 31 of the notice of the AGM; or
- appointing a proxy to attend in your stead; or
- casting your votes electronically through the iProxy platform.

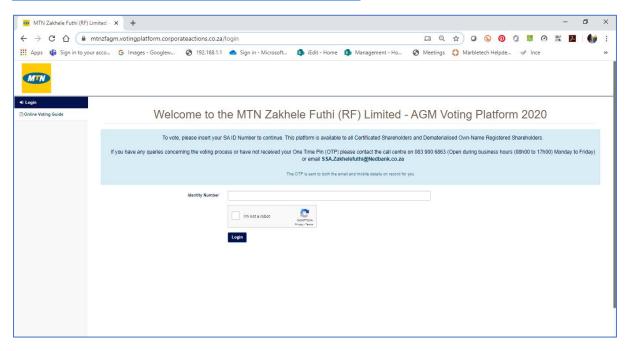
Details are provided below on how to cast your votes prior to the meeting.

Shareholders who are able to attend the AGM can do so by accessing the online webcast facility. Details on how to access the online webcast facility to participate in and/or vote at the AGM are provided below.



a) Your Login Credentials

The URL address to access the iProxy platform is https://mtnzf.votingplatform.corporateactions.co.za/login



The login credentials are your SA ID Number which, once successfully input, triggers a One Time Pin (OTP) that is sent to your mobile device and email. In the case of Groups, the SA ID Number of the authorised representative, once successfully input, triggers an OTP that is sent to the authorised representative's mobile device and email.

If you did not provide the Transfer Secretaries, Nedbank Limited, acting through its Share Scheme Administration business unit, with your ID number – you will not be able to vote using the online voting platform but may still cast your vote by completing the Form of Proxy on page 31 of the Notice of the AGM and returning it to the it to the Company's transfer secretaries, Nedbank Limited (acting through its Share Scheme Administration business unit) by no later than 14:00 on 30 July 2020, for administrative convenience.

b) Cell Phone Networks and OTPs

Whilst the delivery of OTPs is normally quick to your mobile device, circumstances outside our control can delay the delivery of OTPs. It is for this reason that your OTP is also sent to your email address (in instances where one has been provided to the Transfer Secretary, Nedbank Limited, acting through its Share Scheme Administration business unit). If you keep logging in and requesting a new OTP it is important to note that the newest OTP overwrites and cancels its predecessor.

c) Time Out messages

The platform has built-in security features that time out users after 5 minutes of no activity If you get an error message that reads *Invalid CSRF token. Form ignored.* refresh your screen and login again.

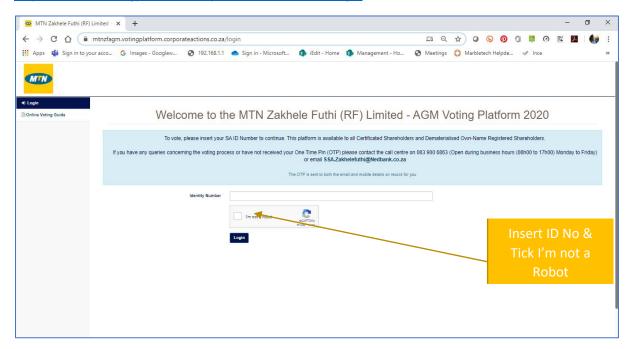
d) Logging out without completing your vote

The platform is designed to allow you to login and not vote and then login again and cast your vote.



2. Login in Screen

The login screen is shown below. This is accessed at https://mtnzf.votingplatform.corporateactions.co.za/login

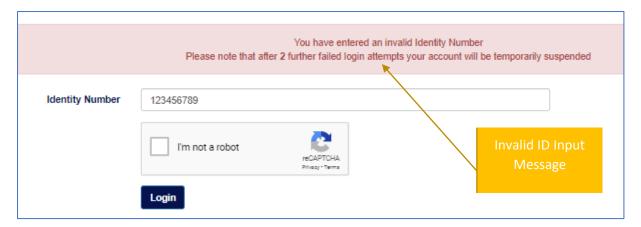


Insert your SA ID Number where the comment *Enter Identity Number* is shown in addition to ticking the *I'm not a Robot* Tick Box. Once you have inserted a valid SA ID Number, the platform indicates where the OTP has been sent (see below)



If you insert an incorrect ID Number, the platform will advise an error message indicating this fact (see below).



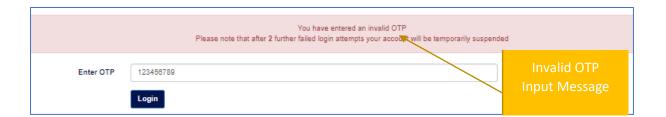


On your third attempt where incorrect details are input, the platform will temporarily suspend you logging on for 5 minutes

The OTP is a random six-digit number that is emailed to your address on record



If you insert an incorrect OTP, the platform will advise an error message indicating this fact (see below).



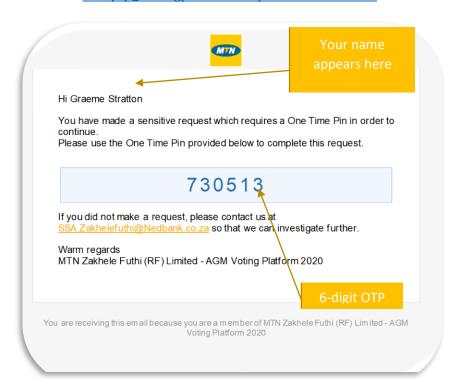
An example of the OTP messages sent to your mobile device and email address are shown overleaf.



OTP sent to Mobile Device Sender Number: +2787085101216927



OTP Sent to Email Address Sender Address: MTN Zakhele Futhi noreply@votingplatform.corporateactions.co.za



3. Landing Page Once you have logged in

Once you have logged in you will view the account(s) that you are entitled to cast votes for (see below)

The accounts are sorted in name order indicating:

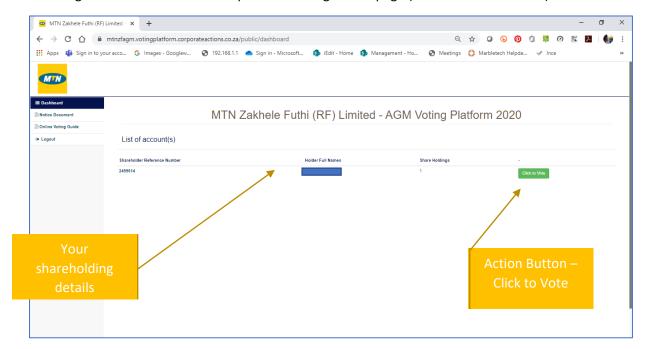
- Shareholder Reference Number (Your share register account number)
- Holder Full Names
- Shareholding
- Click to Vote button

If you are entitled to vote for multiple accounts, you must vote on each account individually



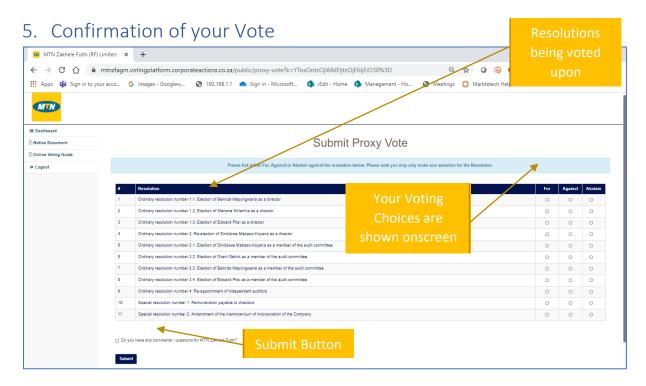
4. Casting Your Vote

Selecting the Click to Vote button opens the voting details page (see screen shot below)



This page shows the full text of the resolutions as detailed in the Proxy Form issued with the Notice of Annual General Meeting. The voting options are to vote **For** or to vote **Against** or to **Abstain**.

You may only make one choice when voting.



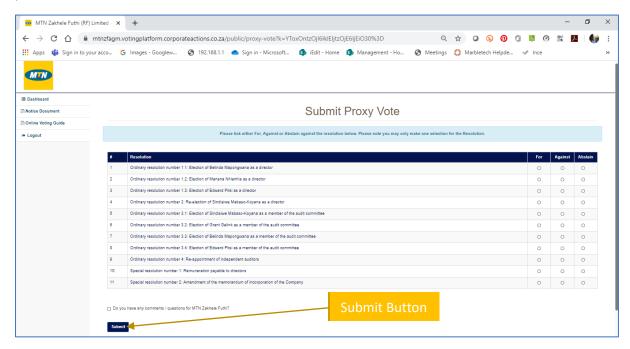


If you have any comment for MTN Zakhele Futhi regarding your vote, please click on the comment box *Do you have any comments / questions for MTN Zakhele Futhi?* (see below). This opens a box that you may insert your comments questions into.

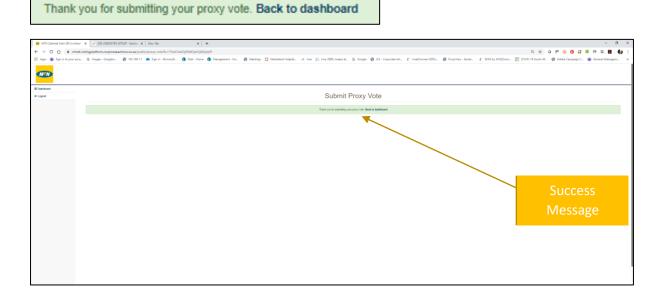
□ Do you have any comments / questions for MTN Zakhele Futhi?

6. Submitting your vote

Once you are happy with your voting choices, click on the blue *Submit* button on the bottom left of your screen (see below)

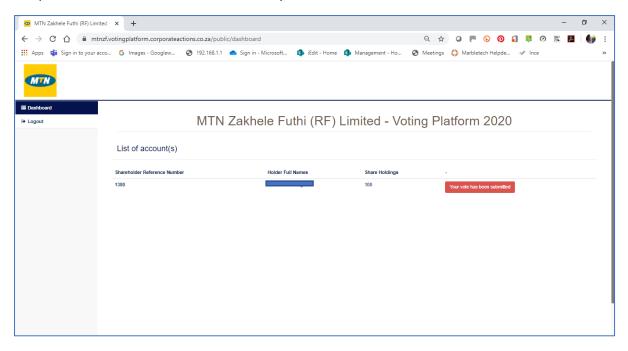


The platform will then accept your vote and show a success message (see below)





The platform will after a few seconds return you to the screen shown below.



If you click on the *Your vote has been submitted* button the platform will show the message below:

Your vote has been submitted. Thank you for voting.

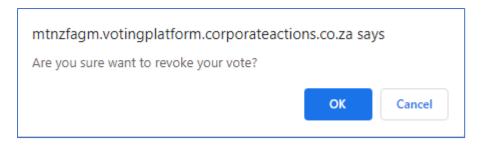
7. Revoking your vote

The platform allows you to login multiple times and revoke and change your vote any time up to the close of the pre-AGM voting for administrative purposes. Once you have voted on the platform, a red Voting Status message box stating **Your vote has been submitted** is displayed on the screen (see overleaf).

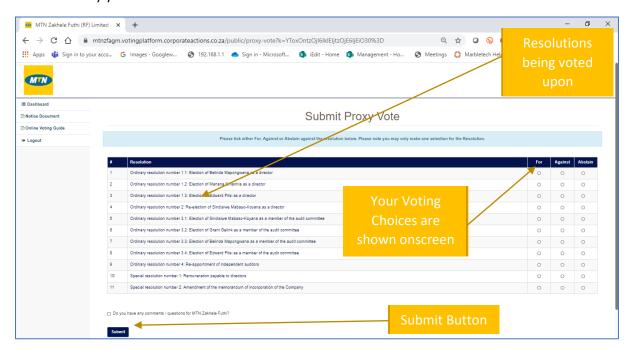


In order to revoke your vote, click on the **Your vote has been submitted** box. This opens a pop-up message asking **Are you sure want to revoke your vote?** (see below)





Clicking on the *OK* re-opens the voting page (see below). Your previously recorded vote will be overwritten by your new vote.




This then enables you to remake you voting choices and submit your input.



8. Confirmation of your Vote prior to the AGM

Once you have cast your vote the platform will send you an email confirming your voting selections. This confirmation is sent to the email on record for you. (see overleaf)



9. Voting on the day of the AGM

a) Logging into the platform

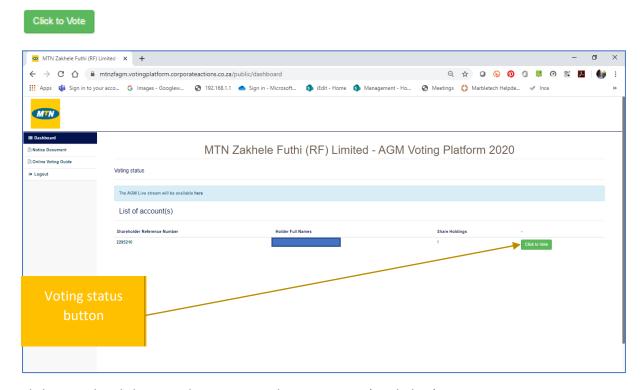
If you have not cast a proxy vote prior to the AGM, you will login at the same URL to vote on the day of the AGM which is https://mtnzfagm.votingplatform.corporateactions.co.za/login

Please complete the login process as detailed in points 1, 2 and 3 above.

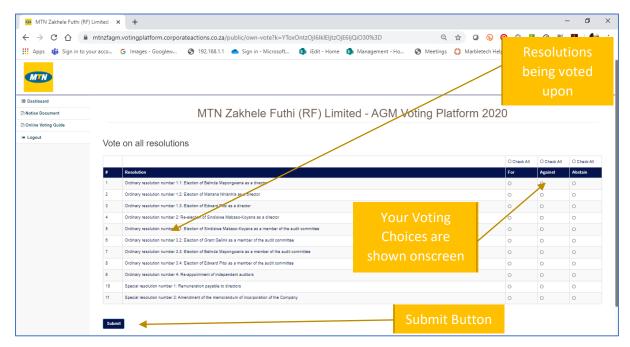


b) Landing page after logging into the platform and voting

The platform indicates if you have already voted prior to the AGM or not, If the action button *Click to Vote* (see below) is green, then you have not voted and may now do so (see below)



Clicking on the Click to vote button opens the voting page (see below)

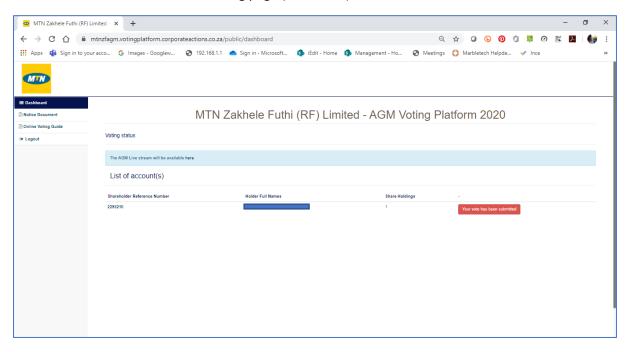


Once you have made your voting selections, click on the *Submit* button (bottom left of the screen) to complete your votes. The platform acknowledges your submission by showing the message "*Thank you. You have successfully submitted your vote. Back to Dashboard.*" This message is shown overleaf.



MTN Zakhele Futhi (RF) Limited - AGM Voting Platform 2020 Thank you. You have successfully submitted your vote. Back to dashboard

After a few moments, the main landing page (see below)



The Voting Status changes from Click to Vote to Your Vote has been submitted

If you click on this message, the platform will indicate an information message "Your vote has been submitted. Thank you for voting" as you may only vote once at the AGM. (see below)


MTN Zakhele Futhi (RF) Limited - AGM Voting Platform 2020

Your vote has been submitted. Thank you for voting.

10. Confirmation of your Vote at the AGM

Once you have cast your vote at the AGM, the platform will send you an email confirming your voting selections. This confirmation is sent to the email on record for you.





Dear

This email serves as confirmation for submitting your vote at the AGM, as follows:

Resolution	For	Against	Abstain
Ordinary resolution number 1.1: Election of Belinda Mapongwana as a director	Х		
Ordinary resolution number 1.2: Election of Manana Nhlanhla as a director	Х		
Ordinary resolution number 1.3: Election of Edward Pitsi as a director	X		
Ordinary resolution number 2: Re-election of Sindisiwe Mabaso- Koyana as a director	Х		
Ordinary resolution number 3.1: Election of Sindisiwe Mabaso- Koyana as a member of the audit committee	Х		
Ordinary resolution number 3.2: Election of Grant Gelink as a member of the audit committee	Х		
Ordinary resolution number 3.3: Election of Belinda Mapongwana as a member of the audit committee	Х		
Ordinary resolution number 3.4: Election of Edward Pitsi as a member of the audit committee	Х		
Ordinary resolution number 4: Re-appointment of independent auditors	Х		
Special resolution number 1: Remuneration payable to directors	Х		
Special resolution number 2: Amendment of the memorandum of incorporation of the Company	Х		

Yours faithfully,

MTN Zakhele Futhi (RF) Limited - AGM Voting Platform 2020

MTN Zakhele Futhi (RF) Limited - AGM Voting Platform 2020




11. Watching the webcast

a) Clicking on the webcast Link

The webcast may be viewed by clicking on the word *here* in the comment "The AGM Live stream will be available <u>here"</u> (see below)

Clicking on this link will open-up the webcast in another window (see below)

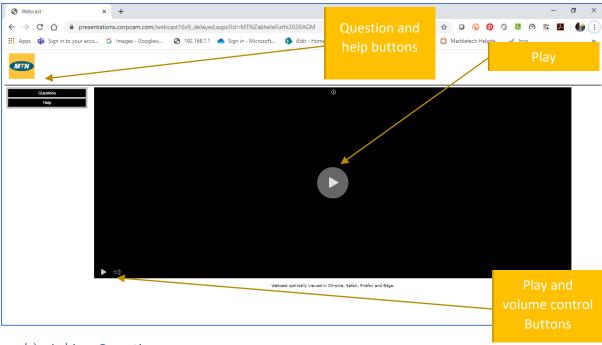




Please insert your details to view the webcast. The details required are :


- > First Name
- Surname
- Company Name
- Email Address

The Webcast will now open (see below)



b) Asking Questions

The webcast screen enables you to ask text questions. Click on the *Questions* Button (below the MTN logo (see below)





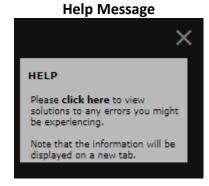
Insert your question and then click on the Submit button



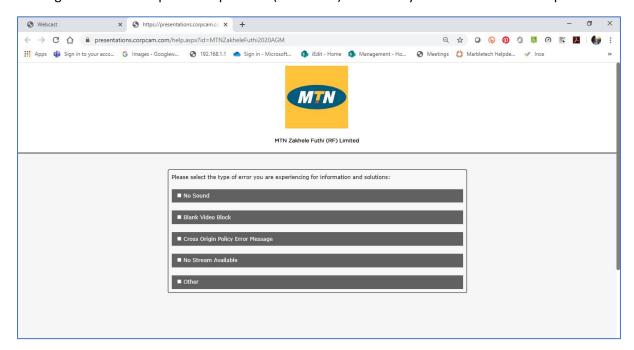
c) Webcast Trouble Shooting

Should you experience any trouble during the webcast please click on the *help* button on the webcast screen situated below the PPS Logo (see below)





Clicking on t click here opens a help screen (see below) that allow you to troubleshoot the problem



By opening the subjects useful trouble shooting information is displayed (see below)



